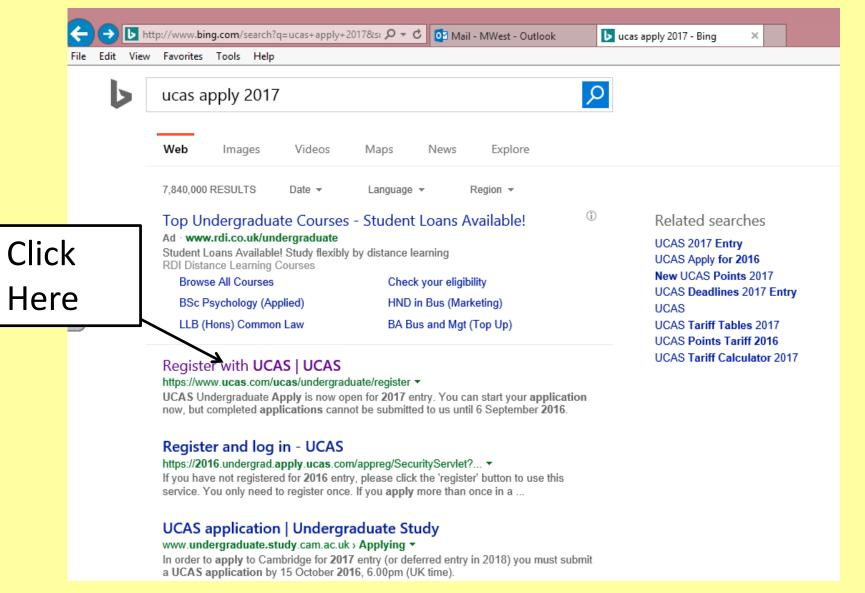
Registering on UCAS

Registering on UCAS Type into Google UCAS Apply 2017





Keyword search

Kent, 20 Jun 2016 - More events

Q

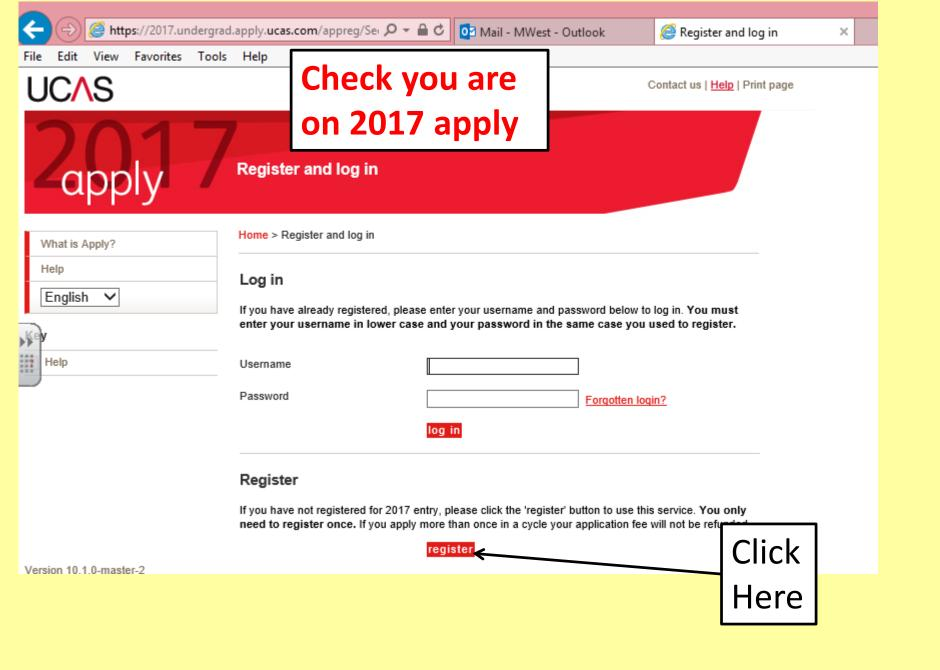
Home > Undergraduate > Register with UCAS

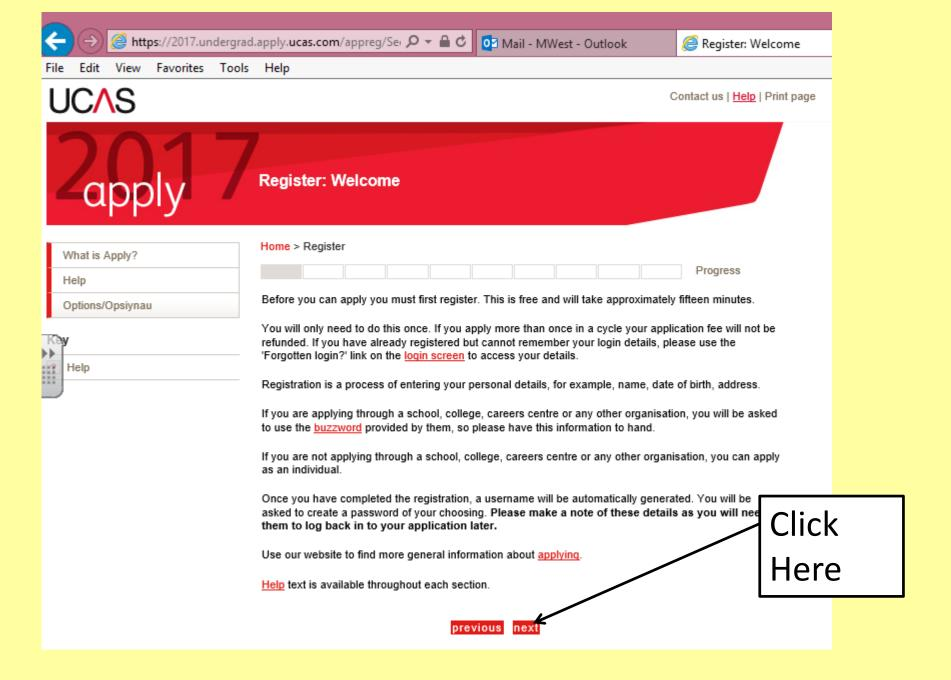
Register with UCAS

There are different types of application that you can register for with UCAS - make sure you choose the right one.

If you have already registered go to the sign in page to continue or track your application.

Teacher Training Postgraduate 16-18 Choices Undergraduate Conservatoires Not sure Register for a UCAS Undergraduate course Click the register and apply link to start your UCAS Undergraduate application. This route also includes MA/MSc courses in social work, nursing, medicine, LLB accelerated Register and apply for 2016 entry programmes, and Scottish teacher education courses. Apply through UCAS Conservatoires for performance-based courses. Register and apply for \$317 entry Apply through UCAS Teacher Training for postgraduate teacher training programmes. UCAS Undergraduate Apply is open for 2017 entry. You can start your application now, but Click Here completed applications cannot be submitted to us until 6 September 2016.





Register: Please read

Scroll down to the bottom of the page

Home > Register

Progress

Terms and conditions for the use of Apply

These terms & conditions confirm your agreement to the general terms and conditions of the use of the UCAS <u>website</u>, the <u>privacy policy</u> and for use of **Apply** (the "Product").

- By using this Product you acknowledge that you accept all terms and conditions of this agreement ("Agreement"), which include:
 - those contained in this website's general terms and conditions for its use.
 - · those contained in the declaration in respect of your application.
 - · the terms and conditions for use of the Product as set out below.
- Licence to use the Product
 - a. In consideration of you agreeing to abide by the terms of this Agreement, you are hereby granted a non-exclusive, non-transferable licence to use a single copy of the Product on your own personal

relating to any particular course or institution.

Termination

UCAS shall have the right to terminate your use of the Product immediately if you fail to comply with the terms and conditions of this Agreement.

Tick Here

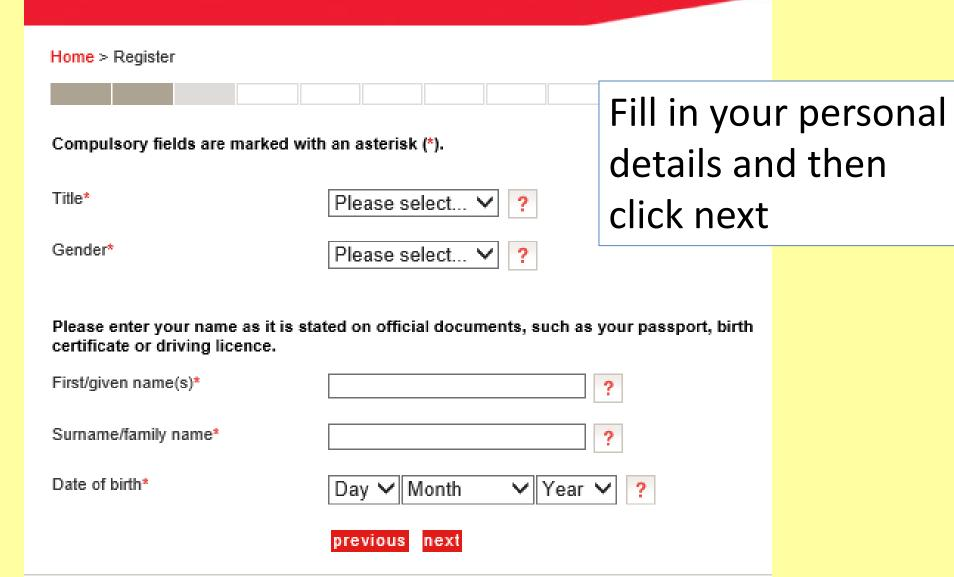
Compulsory fields are marked with an asterisk (*).

Please tick the box if you accept the terms and conditions*

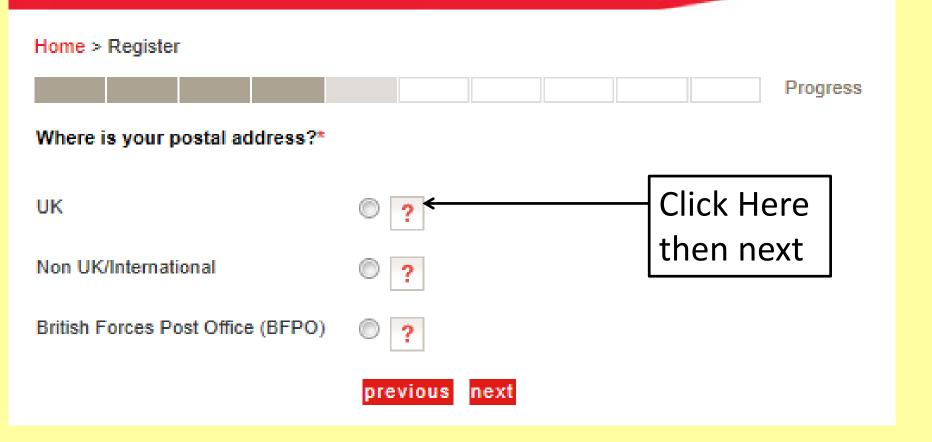


Click next

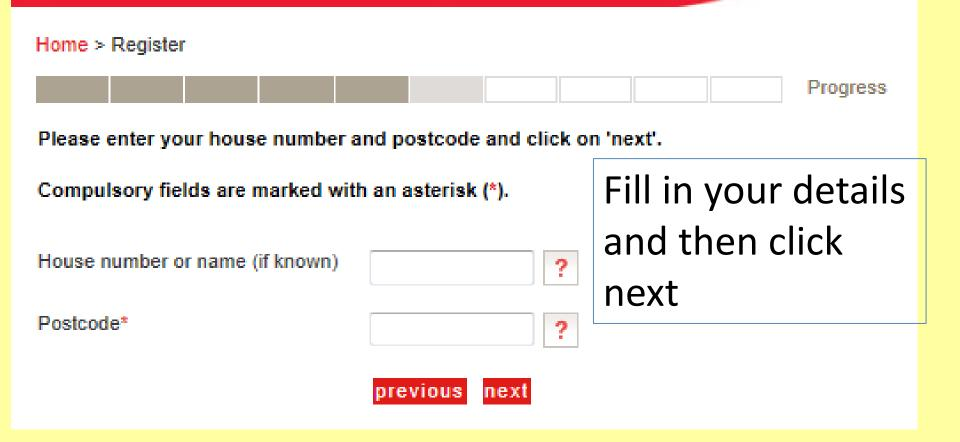
Register: Initial details



Register: Postal address



Register: Your postcode



Register: Confirm address

Home > Register

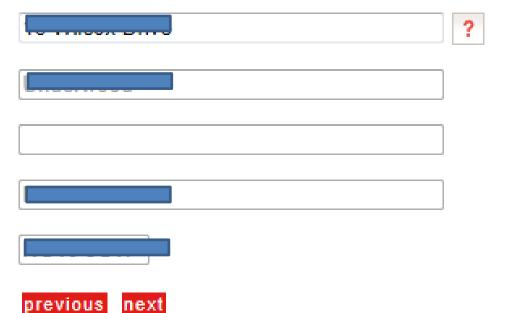
You can amend the first line of the address if necessary. Click 'next' once the address is correct or 'previous' to search for a different address.

Compulsory fields are marked with an asterisk (*).

Postal address*

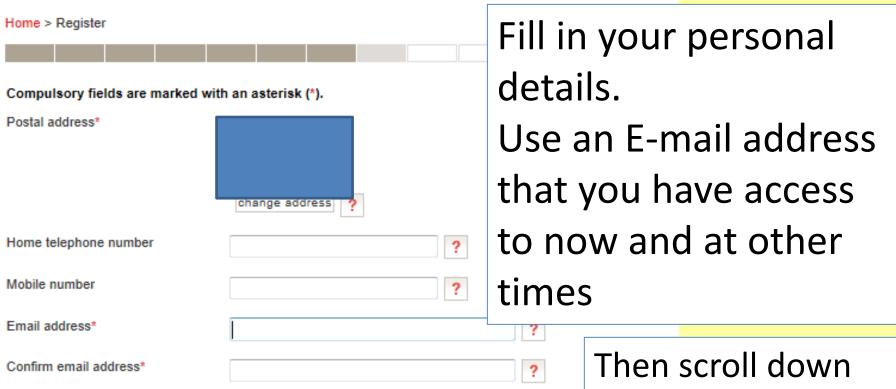
Check details are correct and then click next

Postcode*



Progress

Register: Personal details



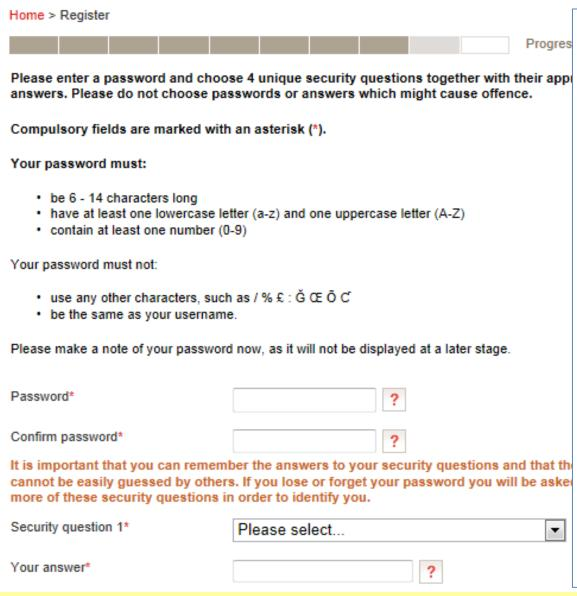
Keeping you informed about your UCAS application

We will keep in touch with you by email and/or post with updates on how your application is progree (for example, this will include decisions from universities and colleges and Track updates), and with useful advice to support you as you prepare for university or college life (such as our newsletters), have provided a mobile telephone number, we may use this to send you text alerts to remind you important dates.

If you do not secure a place at your chosen university or college

Then scroll down the page, read each section and then tick or untick relevant boxes and then click next

Register: Security

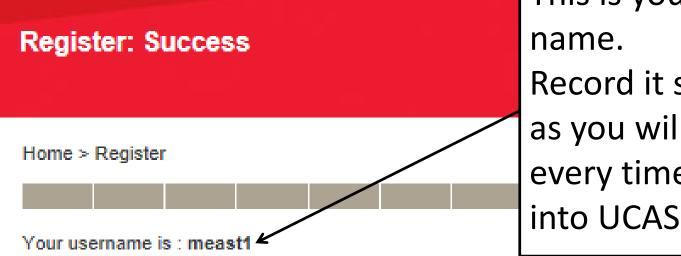


Progres Put in a password

Then put in answers to 4 security questions.

Make a note of your password and answers

Then click next



This is your user name.
Record it somewhere as you will need this every time you log

Please make a note of your username now, as it will not be displayed at a later stage.

Keep your username and password safe as you will need both each time you access your application.

Your registration has been successful. If you wish you may now enter the Apply service or come back another time. If necessary, you can change any of your registration details once you have entered Apply.

log in now go to UCAS homepage

Now click here

Initial UCAS questions: How are you applying?

Initial UCAS questions How are you applying?* click here Through my school/college then next Through a careers organisation Through another organisation As an individual next

Initial UCAS questions: How are you applying?

Initial UCAS questions

You need to enter your buzzword on this page. If you do not know the buzzword, your tutor or careers adviser will give this to you. You will only need to enter your buzzword at this stage and then it will no longer be needed.

(Buzzwords are case sensitive and should be entered exactly as supplied.)

Buzzword*

Your buzzword should have been given to you by your tutor or caree helps us establish which organisation you are applying from. It also reference and to send your application to us once all parts of the app

previous next

Put in the Buzzword

quarrydale

Then click next

Initial UCAS questions: Which centre?



Welcome

Welcome

Welcome Matt.

Your Personal ID is: 113-321-6267.

Please make a note of this number and keep it handy. You will need to quote the Customer Contact Centre.

Need guidance? Watch the video advice below [Hide vide

Apply 2016

Register: (00:17)
Log in: (00:31)

Personal details: (00:59)
Additional information (UK only): (01:12)
Choices: (01:22)
Education: (01:42)
Employment details: (01:57)
Personal statement: (02:10)
Reference: (02:25)
View all details: (02:46)
Pay and send your application: (03:00)

Write this number down somewhere safe. You will need it later when using track and doing finance

(Unable to view videos here? You can watch them at www.ucas.com/connect/videos instead)

Verify your email address

Your email address needs to be verified as valid before you send your application to us.

Please click here to verify your email address.

Now Click here

Before starting your application, please read through the relevant information below regarding:

Verify email: Enter code

Welcome > Verify email

The email verification code has been sent to mwest@quarrydale.notts.sch.uk. To confirm the valid please enter the code from the relevant email in the box below.

If this email is not in your inbox then there are three possible reasons for this:

- Your computer email filter settings or those maintained by your internet service provide diverted the message to a junk/spam mail folder. Please check this.
- Your internet service provider may be extremely busy, and therefore may not have bee our message. Please be patient and look again later.
- The email address recorded here as above may be incorrect. You can change the ema
 Personal details section of your application. If you do this you must click on 'save' to sa
 details. You must then request that the verification code is reissued by clicking the relevance.

If the email containing the code cannot be found as above then you should:

- add our sending address enquiries@ucas.ac.uk to your list of approved senders on your email system (this can usually be done by adding it to your address list), and
- request that the verification code is reissued by clicking the relevant link below. An email will then be sent containing a new code.

If the code is not accepted please make sure that the email was sent after you requested a new code. If it was sent earlier, then the code will be invalid because you requested another verification code since that time. Make sure you use the code from the most recent email.

Please enter your amail verification code below to verify your address is mwest@quarrydale.notts.sch.uk:

Now Click here

Now open the e-mail account that you gave earlier in the application. UCAS will have sent you an e-mail with a verification code. Put that code in here

?

verify emzil

Verify email: Success

Welcome > Verify email

Thank you; your email address has been verified.

Click here to return to the Welcome page

Now Click here

<Log out



14/-1----

Completed

In progress

Not started

apply Welcome

vveicome	
Personal details	*
Choices	
Education	
Employment	
Statement	
View all details	
Pay/Send	
Help	
Options/Opsiynau	

Welcome Matt,
Your Personal ID is: 126-630-2404

Welcome

Please make a note of this number and I

Customer Contact Centre.

You can now start your application by selecting the tabs on the left hand side

Need guidance? Watch the video advice below [Hide video].

Apply 2017

Register: (00:17)
Log in: (00:31)

Personal details: (00:59)
Additional information (UK only): (01:12)
Choices: (01:22)
Education: (01:42)
Employment details: (01:57)
Personal statement: (02:10)
Reference: (02:25)
View all details: (02:46)
Pay and sens your application: (03:00)

(Unable to view videos here? You can watch them at www.ucas.com/connect/videos instead)

Refore starting your application, please read through the relevant information below regarding:

Remember to save your work regularly as you go along and Log out at the end of each session

Logging into UCAS once registered



Keyword search

Q

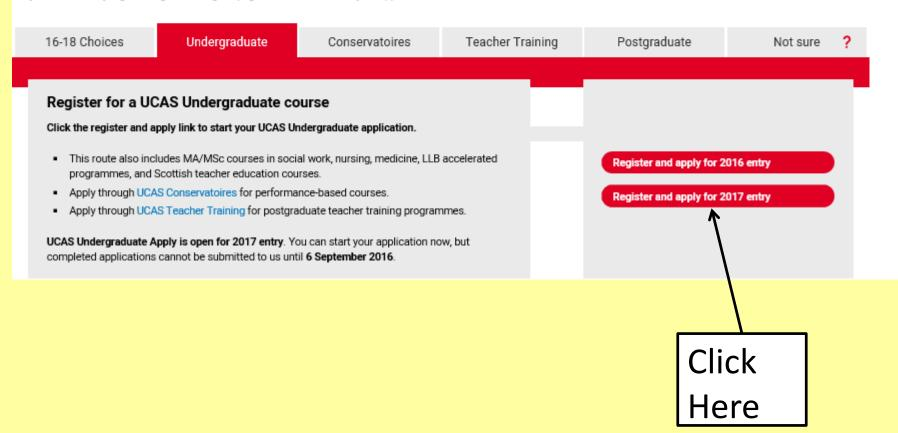
At the heart of connecting people to higher education

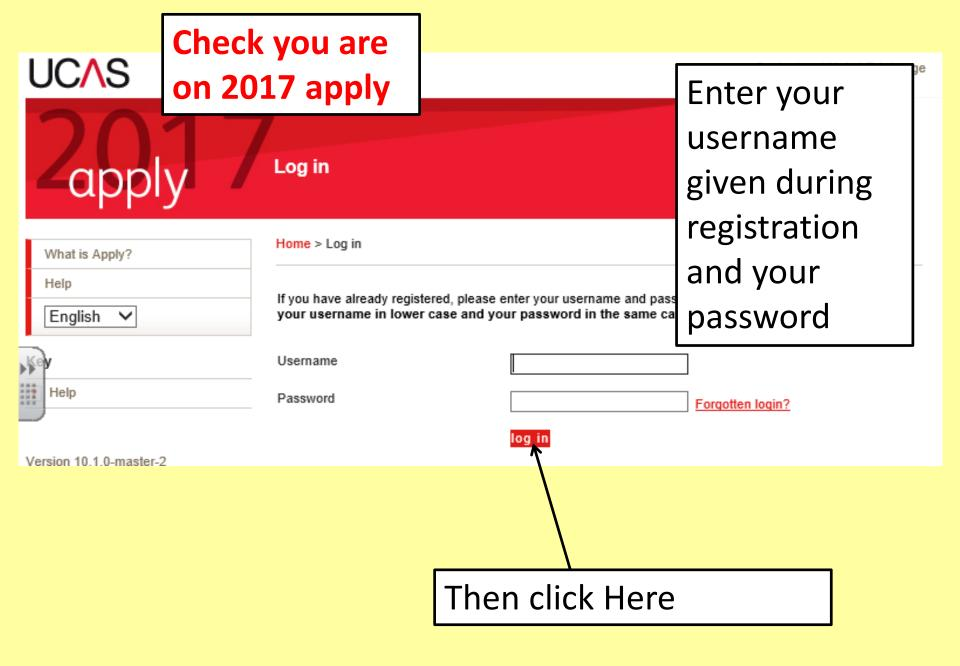
Home > Undergraduate > Register with UCAS

Register with UCAS

There are different types of application that you can register for with UCAS - make sure you choose the right one.

If you have already registered go to the sign in page to continue or track your application.





Remember to save your work regularly as you go along and Log out at the end of each session

In progress